## ZooSize - Crustacean zooplankton community size distributions across a worldwide set of freshwater lakes

#### **Project Phase**

Rosalie Bruel, Zeynep Ersoy, Maria Calderó-Pascual, Lauren Barth, Jason Stockwell, Lia Ivanick, Stephanie Figary, Michael Meyer, Warren Currie, Maria Anton-Pardo, Marjohn Baludo, Mireia Bartrons, Jessica Beyer, Fernando Chaguaceda, Huihuang Chen, Kirsten Christoffersen, Zorka Dulić, Jonathan Doubek, Elvira de Eyto, Janet Fischer, Elena Forasaco, Gideon Gal, Jorge García-Girón, Kemal Ali Ger, Emma Gray, Gjoni Vojsava, Maria F. Gutierrez, Dariusz Halabowski, K. David Hambright, Rachel Hovel, Ellinor Jakobsson, Thomas Jensen, Janos Korponai, Hanna-Kaisa Lakka, Fabio Lepori, Mercedes López-Vázquez, Valerie McCarthy, Yvonne McElarney, Rosemberg F. Menezes, Evangelia Michaloudi, Jens Nejstgaard, Ulrike Obertegger, Rey Donne Papa, David Richardson, Brian Rippey, James Rusak, Jayme M. Santangelo, Anne Scofield, Jaromír Sed'a, Dietmar Straile, Stephen Thackeray, Andrew Tanentzap, Luke Ungerer, Gjoni Vojsava, Petr Znachor

## Framework of the study

**Body size** is a key trait that plays a significant role in determining the functioning of size-structured freshwater communities (e.g., predator-prey interactions, energy transfer). In aquatic ecosystems, size is regulated by food and habitat availability, predation pressure, and temperature. To date, most studies have either focused on local, regional or continental scales, considered average sizes for each species instead of individual body size measurements limiting our ability to unravel spatial patterns in both intra- and interspecific size variation.

### Perspectives

Our next steps are to (1) add datasets for underrepresented areas (Fig. 3), (2) continue data harmonization and define criteria of data inclusion according to data quality, (3) calculate size **metrics** (Fig. 4), and (4) draft the **manuscript** (Fig. 5).

If thermal regions alone are good predictors of zooplankton size structure, it may indicate that ecosystem functioning might shift with future trends of climate change, not least because up to two-thirds of lakes may dissociate from their current thermal regions under the most pessimistic climate scenario at RCP8.5.

The thermal regions scheme, introduced by Maberly et al. (2020, Nat. Comm.) to classify the thermal behavior lakes according to their annual surface temperature, provides an opportunity to investigate the size structuring of zooplankton along gradients in temperature and climate.

The **ZooSize** project will assemble individual-scale crustacean zooplankton body length measurements for freshwater lakes across global lake thermal regions to gain insights on the following research questions:

- 1. How do **zooplankton size structure metrics** (e.g., size diversity, mean size, and metrics describing size distributions) change across lake thermal regions?
- 2. How do other **biotic and abiotic factors** (e.g., fish predation, resource availability) modulate changes in zooplankton size structure globally?

## Methods

To contribute to the project, collaborators need to submit community composition and individual body size measurements from one sampling date, at the time of peak seasonal biomass. We also ask for some characteristics of the lake (coordinates, altitude, depth...) and some limnological variables (temperature, chlorophyll-a concentration, etc.). Scan the provided **QR code** for more information on the currently open **Data Call** (Fig. 1), and help us spread the word!

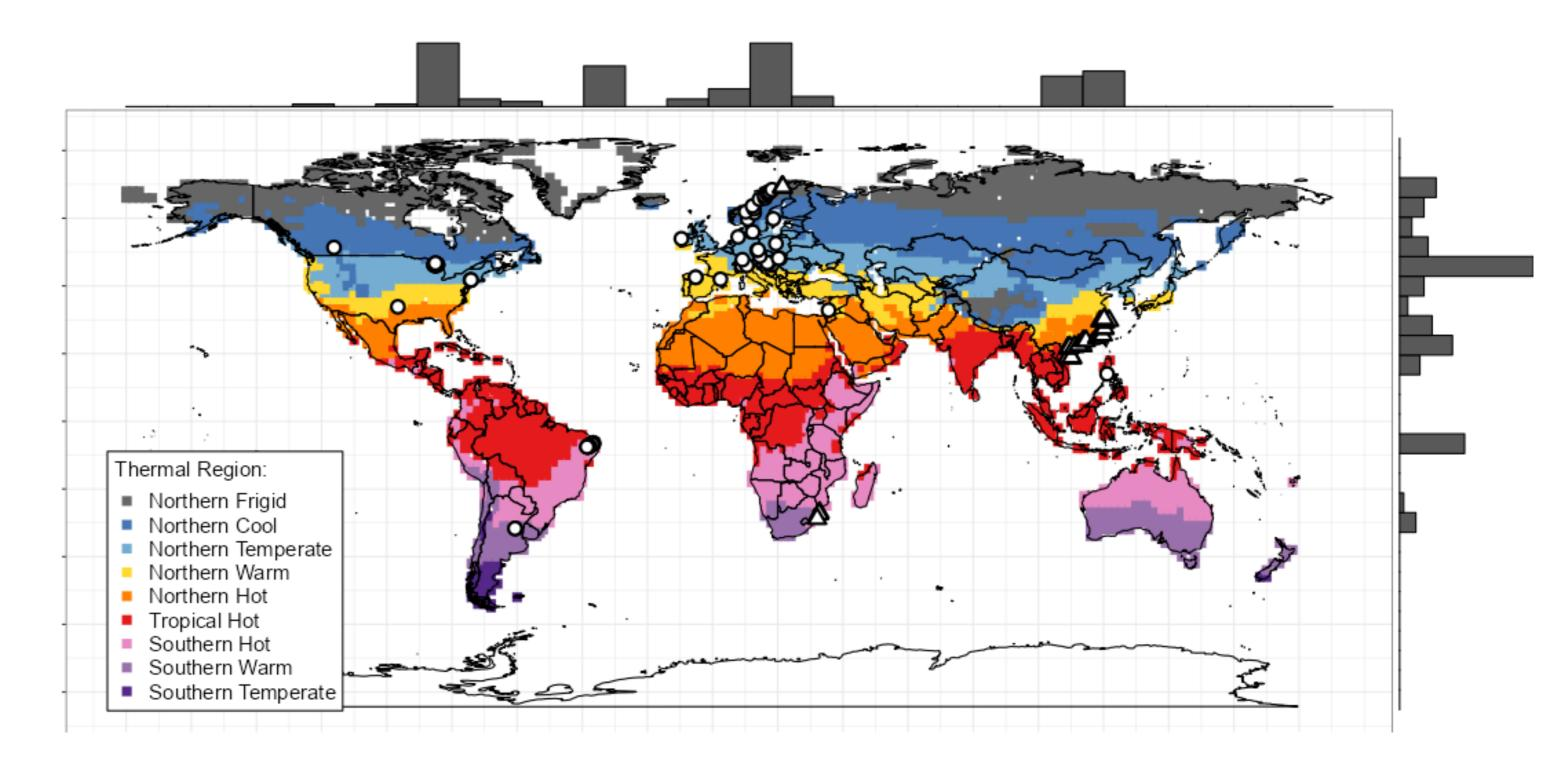
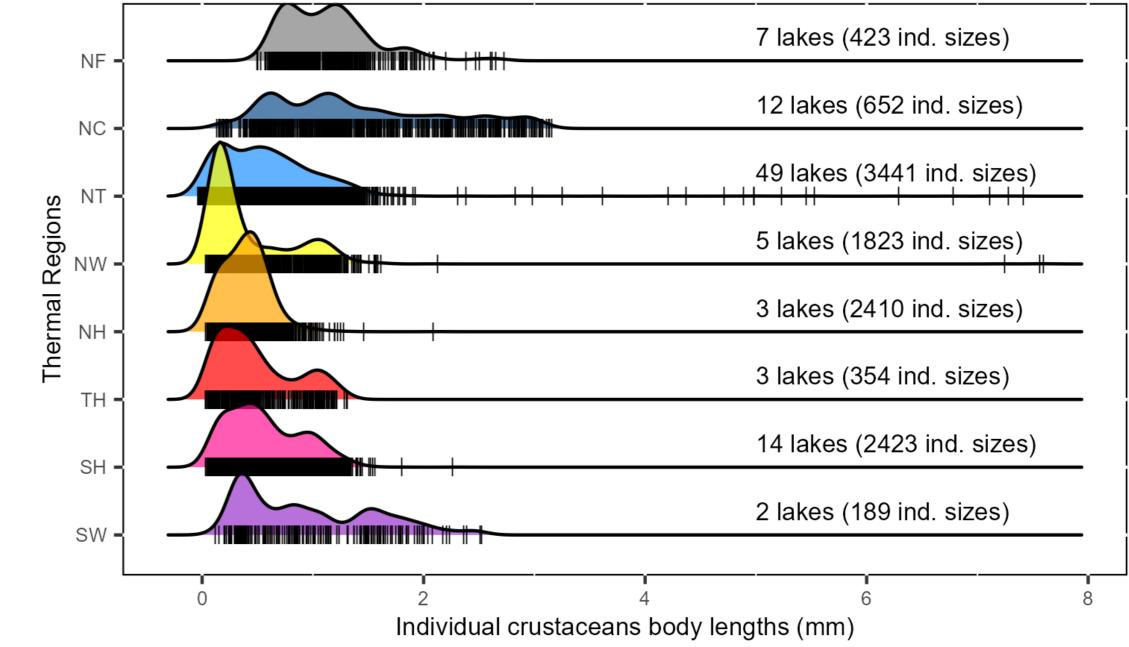
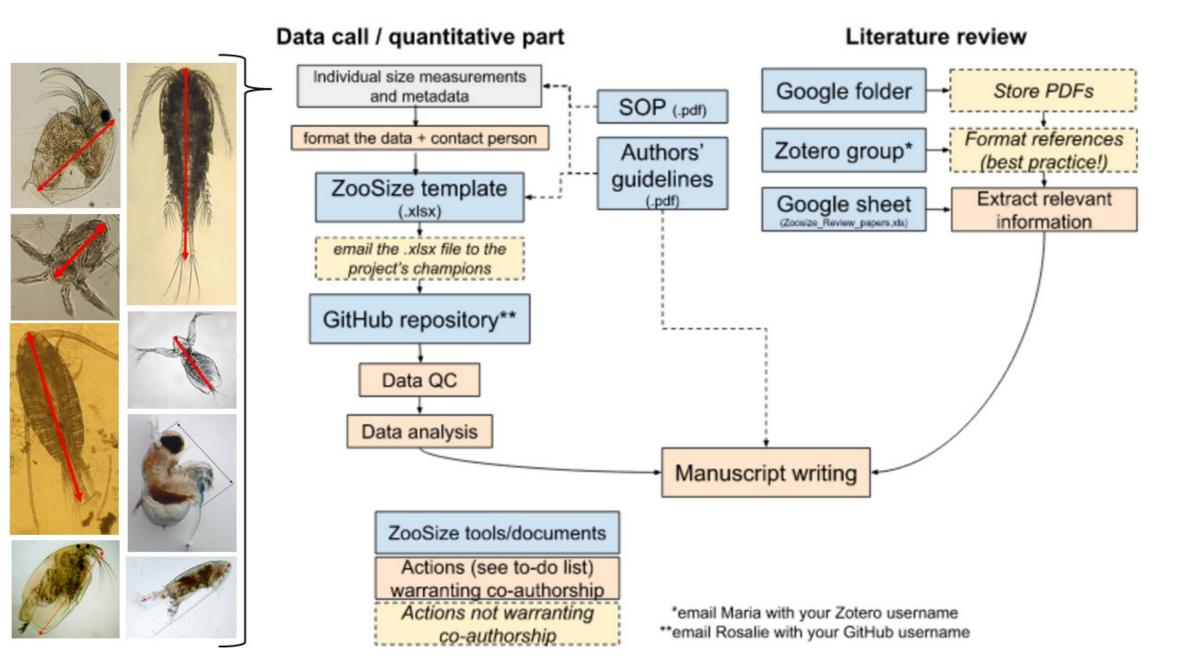


Figure 3. Global map of submitted (points) and expected (triangles) data across lake thermal regions. Histograms on the top and right margins indicate the number of lakes per longitude and latitude, respectively. Map modified from Maberly et al. (2020)





*Figure 1. Project organization. We are leading several tasks in parallel, related to data management (data call,* harmonization, and analysis), and writing (literature review and manuscript drafting).

## Preliminary Results

As of October 2022, 77 out of 100 submitted datasets have 60+ individual measurements. The availability of potential explanatory variables varies among datasets and may constitute another filter for sites inclusion in subsequent analysis (Fig. 2). We are still accepting data contributions until December 2022, especially for lakes in underrepresented thermal regions such as NF, NC, TH,

*Figure 4.* Size distributions of crustacean communities per thermal region. Number of lakes and number of individual

size measurements are shown for each thermal region

2021	Jan	Feb	Mar	Apr	May	Jun	Jul	Aug	Sep	Oct	Nov	Dec
Meetings with co-authors	Х	X				X			X			
ata template creation (x) and collaborators feedbacks (o)			X	X	X	X	0	0				
	202			X	X	X	X	X	X	X	X	X
Open Data Call								X	X	X	X	X
Project's tools: website (x), zotero (o), and git (g)							о	X				g
2022	Jan	Feb	Mar	Apr	May	Jun	Jul	Aug	Sep	Oct	Nov	Dec
Meetings with co-authors	Х				X					Х		
Open Data Call	Х	X	X	X	X	X	X	X	X	X		
MS literature review	x	X	X	X	X	X	X	X	X	X		
Data treatment	х	X	X	X	X	X	х	Х	X	Х		
Creation of core writing team										X		
2023	Jan	Feb	Mar	Apr	May	Jun	Jul	Aug	Sep	Oct	Nov	Dec
Meetings with co-authors												
Data treatment	20202											
Write MS sections	2											
MS final versions and submit												


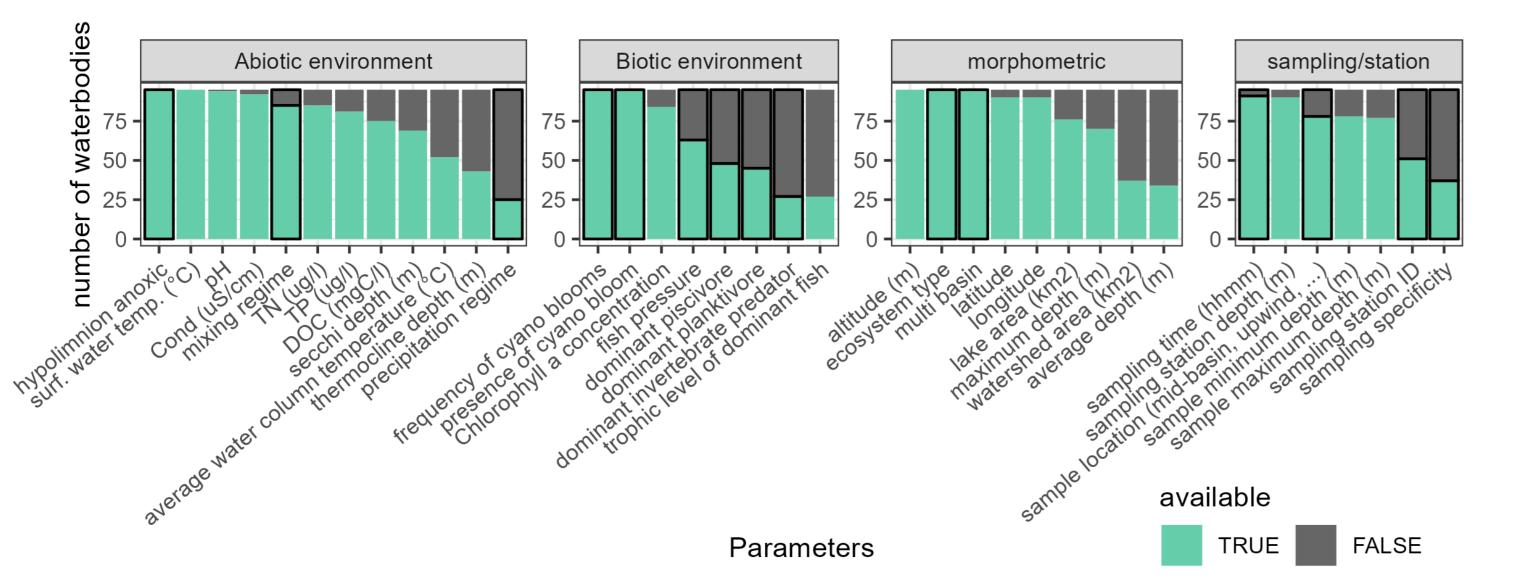


Figure 5. Project timeline



*Figure 2.* Data availability of biotic and abiotic variables across lakes, as of October 2022. Barplots with black outline are discrete variables that will be used as factors, other variables are continuous.

# Acknowledgements

This work benefits from participation in or use of the Global Lake Ecological Observatory Network.



R.Bruel: French Office for Biodiversity, Pôle ECLA, France; Z.Ersoy: FEHM-Lab, University of Barcelona, Spain; M.Calderó-Pascual: Dundalk Institute of Technology, Ireland; L.Barth: University of Toronto, Canada